

DESCRIPTION

A4057 series is a double lithium battery charge management chip. The chip includes a charge state detection, the charging process, temperature detection and so on. The chip also integrates a high-precision reference voltage module in it.

A4057 charge contains three modes: precharge, constant current charging, constant voltage charging. Constant current charging current is five times the pre-charge current; when the voltage is lower than 6.5V into the precharge mode; when the voltage is above 6.5V into the constant current charge mode, the charging current is five times as the precharge, the charging current is determined by an external resistor.

The A4057 is available in SOP8 package.

ORDERING INFORMATION

Package Type	Part Number			
SOP8	MO	A4057M8R-XX		
SPQ: 3,000pcs/Reel	M8	A4057M8VR-XX		
Note	XX: Output Voltage			
	84=8.4V			
	V: Halogen free Package			
	R: Tape & Reel			
AiT provides all RoHS products				

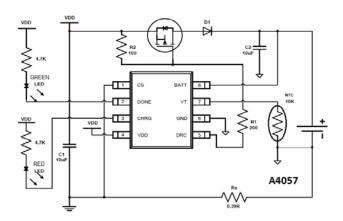
FEATURES

- Double lithium battery charge management
- Only need a few external components
- Pre-charge, constant current charging, constant voltage charging mode
- Temperature detection
- Two charging status
- Available in SOP8 Package

APPLICATION

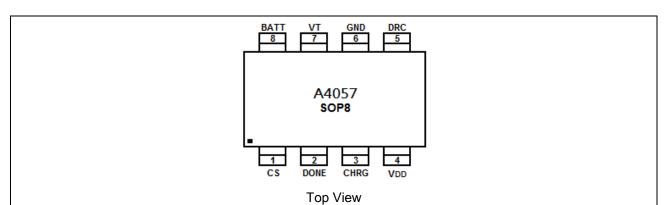
- Digital camera
- PDAS
- The phone lithium battery

TYPICAL APPLICATION



Note: D1 is a Schottky; R_S has been suggested that high-precision (1%) in order to ensure current accuracy, R1 and R2 is not required precision.

PIN DESCRIPTION



Pin# Symbol **Function** 1 CS Overcharge detection pin 2 **DONE** Charge status pin1 3 **CHRG** Charge status pin2 4 Power input V_{DD} 5 DRC External MOS or PNP control pin 6 GND Ground 7 VT Battery temperature detection pin 8 Battery voltage detection **BATT**

ABSOLUTE MAXIMUM RATINGS

V _{DD} , Input Supply Voltage	Vss-0.3V~Vss+18V
V _{DRC} , DRC pin Voltage	V _{SS} -0.3V~18V
V _{BAT} , BAT pin Voltage	Vss-0.3V~12V
Vcs, CS pin Voltage	Vss-0.3V~6V
V _{CHRG} , CHAG pin Voltage	V _{SS} -0.3V~18V
V _{DONE} , DONE pin Voltage	Vss-0.3V~18V
V _{NTC} , NTC pin Voltage	Vss-0.3V~6V
T _{OPA} , Operating Ambient Temperature	-40°C~+85°C
T _{STR} , Storage Temperature	-65°C~+125°C

Stress beyond above listed "Absolute Maximum Ratings" may lead permanent damage to the device. These are stress ratings only and operations of the device at these or any other conditions beyond those indicated in the operational sections of the specifications are not implied. Exposure to absolute maximum rating conditions for extended periods may affect device reliability.

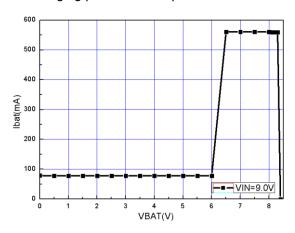
ELECTRICAL CHARACTERISTICS

T_A=25°C, unless specified

Parameter	Symbol	Conditions	Min.	Тур.	Max.	Unit
Operating Current 1	I _{DD} (OPE)	9V <v<sub>DD<20V</v<sub>	-	-	350	μΑ
Input Current 2	I _{DD} (SLP)	V _{DD} <7.5	-	-	20	μΑ
VBATT Pin Voltage	V _{BATT}		8.27	8.36	8.45	V
Constant Current Charging Current	Iconst		90/Rs	100/Rs	110/Rs	mA
Trickle Charge Current	Ipre		18/Rs	20/Rs	22/Rs	mA
Precharge Threshold Voltage	Vo(min)		6.2	6.5	6.8	V
Recharge Threshold Voltage	Vo(RCH)		-	-400	-	mV
VT High Temperature Shutdown Voltage	VT-hot		45	50	55	mV
VT Low Temperature Shutdown Voltage	VT-cold		1800	2000	2200	mV
Low Power Lockout Threshold Voltage	V _{UVLO}		-	7.5	-	V

TYPICAL PERFORMANCE CHARACTERISTICS

Charging process description



DETAILED INFORMATION

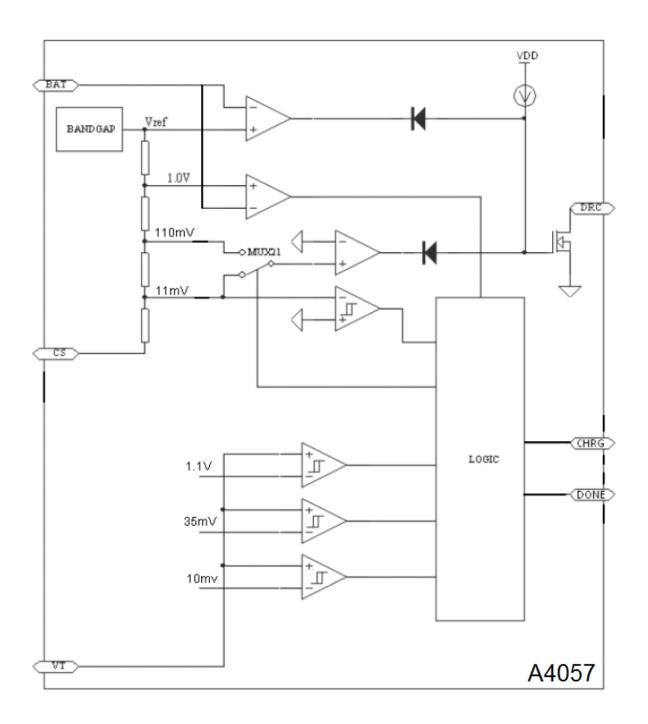
When the input voltage V_{DD} is below the UVLO level, the chip will enter into the SLEEP MODE, the chip power consumption will down to $20\mu A$; When the V_{DD} pin voltage rises above the UVLO voltage or more, the chip will into the CHRG the MODE, a charge cycle begins, early in the charge cycle, if the battery voltage is lower than the trickle charge threshold voltage (6.5V) the charger goes into trickle charge mode. The trickle charge current is internally set to 20% of the maximum charging current. When the battery voltage exceeds the trickle charge threshold, the charger enters constant current charging mode, the charging current from the internal 100mV baseline and the external sense resistor to a decision.

$$I_{BATT} = \frac{100mV}{R_S}$$

The chip also with battery temperature detection function, this function through the VT side, and in VT termination of a negative temperature coefficient $10k\Omega$ thermistor, as the temperature rises to 80 degrees, the pin voltage is 50mV for low temperature to reach -30 degrees, the point voltage of 2V, only there voltage in the range of the two voltage values, the chip in order to work properly, otherwise the charge is stopped, the LED is not lit, this pin can be directly connected to shield of the temperature detection. Charging status display in the table below:

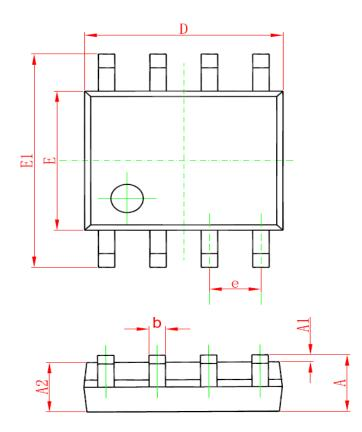
	No-load	Trickle charge	High current charging	Fully charged	NTC is not in the scope of state
Done (Green)	Flicker	Off	Off	On	Off
Charge (Red)	Off	On	On	Off	Off

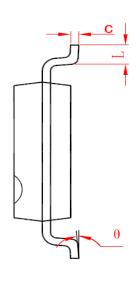
BLOCK DIAGRAM



PACKAGE INFORMATION

Dimension in SOP8 (Unit: mm)





Symbol	Min	Max	
Α	1.350	1.750	
A1	0.100	0.250	
A2	1.350	1.550	
b	0.330	0.510	
С	0.170	0.250	
D	4.700	5.100	
E	3.800	4.000	
E1	5.800	6.200	
е	1.270(BSC)		
L	0.400	1.270	
θ	0°	8°	

IMPORTANT NOTICE

AiT Semiconductor Inc. (AiT) reserves the right to make changes to any its product, specifications, to discontinue any integrated circuit product or service without notice, and advises its customers to obtain the latest version of relevant information to verify, before placing orders, that the information being relied on is current.

AiT Semiconductor Inc.'s integrated circuit products are not designed, intended, authorized, or warranted to be suitable for use in life support applications, devices or systems or other critical applications. Use of AiT products in such applications is understood to be fully at the risk of the customer. As used herein may involve potential risks of death, personal injury, or server property, or environmental damage. In order to minimize risks associated with the customer's applications, the customer should provide adequate design and operating safeguards.

AiT Semiconductor Inc. assumes to no liability to customer product design or application support. AiT warrants the performance of its products of the specifications applicable at the time of sale.